
## **Family data sheet**


# **MAGNET CUBE**

LED spot, easy installation with click magnet, magnetic rail Accessories and converter to be ordered separately, max. Track length 20m or 450W per feed



#### **CHARACTERISTIC**

- Head swivels 90° and rotates 355°
- Standard reflector 30°
- Voltage 24V DC (order converter separately)



## **Product overview:**

#### **Types:**





black/ black

white/ black

#### **Light color:**





2700K super warm white

3000K warm white

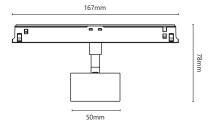
## **Technical information:**

	2700K			
LED:	CREE LED			
Total Watt:	10W			
Reflector:	30° (Standard)			
Net lumen:	974lm			
Kelvin (CCT):	2700K			
CRI:	>90Ra			
Protection:	IP20			
Protection class:	3			
Life expectancy:	L70/B10 = 50.000h			
Voltage:	220~240V AC/ 48V DC			
Dimmability:	DALI			
Converter:	excluding external converter			

	3000K			
LED:	CREE LED			
Total Watt:	10W			
Reflector:	30° (Standard)			
Net lumen:	1014lm			
Kelvin (CCT):	3000K			
CRI:	>90Ra			
<b>Protection:</b>	IP20			
Protection class:	3			
Life expectancy:	L70/B10 = 50.000h			
Voltage:	220~240V AC/ 48V DC			
Dimmability:	DALI			
Converter:	excluding external converter			



# **Drawings:**



item number	watt	<b>O</b> kelvin	<b>©</b> reflector	<b>©</b> color	control
LW48-MC- <b>1</b> - <b>2</b> - <b>3</b> 10	10W	» 2700 « » 3000 «	» M « 30° (Standard)	» B « black/ black	DALI
	TOVV	» 2700 «		» W « white/ black	

